ADMISSION NOTIFICATION

Dated: 24 December 2024

<u>Subject: List of selected GBU Fellowship candidates for admission to Ph.D. program at GBU</u>

An entrance exam followed by an interview was conducted at GBU dated 30th September 2024 and 23rd and 24th October 2024 respectively. Based on the score obtained by each candidate after the interview, the following students are selected for the <u>GBU Fellowship</u> Ph.D. program at Gujarat Biotechnology University for the Academic Session 2024 as per the recommendation of the Departmental Admission Committee. The students are requested to take admission latest by 31st December 2024, failing which his/her selection will automatically stand cancelled.

Sr. No	Application ID	Category
1	2178	General
2	2220	SC
3	2306	General
4	2227	General
5	2250	General
6	2143	General
7	2150	General
8	2195	OBC NCL
9	2275	General
10	2293	EWS
11	2253	SC
12	2151	SC
13	2312	SC
14	2192	SC
15	2239	OBC NCL
16	2246	OBC NCL
17	2173	OBC NCL
18	2155	OBC NCL
19	2212	OBC NCL
20	2313	EWS
List of GBU Project Candidates		
1	2229	General
2	2228	General
3	2196	General
4	2186	General
5	2215	OBC NCL
Waiting List of General Category		
1	2208	General-1
2	2305	General-2
3	2269	General-3
4	2243	General-4
Waiting List of SC Category		
1	2190	SC-1
Waiting List of EWS Category		
1	2193	
2	2198	EWS-2

The provisionally selected students shall register for the program and pay fees on the ERP: http://admission.gbu.edu.in as per fee circular on the GBU website not later than 31st December 2024 (Midnight). Please refer to Annexure 1 for further information.

Note:

An initial amount of **Rs.15,000** to be paid as a tuition fee and the remaining Rs.5000(Laboratory fees) +Rs.10,000(Refundable Security Deposit) to be paid at the time of reporting.

The date of reporting will be **2**nd **January 2025**.

Note:

- 1. The admission to Ph.D. program is provisional and GBU reserves the right to cancel your admission and offer your seat to other candidate in case of your failure to meet any of the criteria for Ph.D. admission laid down by GBU.
- 2. All the candidates are instructed to visit the GBU website regularly for further information, notice and instructions.
- 3. In case of any queries, candidates can contact us on: phd@gbu.edu.in.

Prof. Sudhir P Singh (Dean Research)

Prof. Rakesh Rawal (Dean Academics)

Director, GBU

Copy to: (for further necessary actions)

- 1. All provisionally selected candidates
- 2. Ph.D. Admission Committee
- 3. I.T Department
- 4. All students and staff of GBU

How To Pay Admission Token Fees

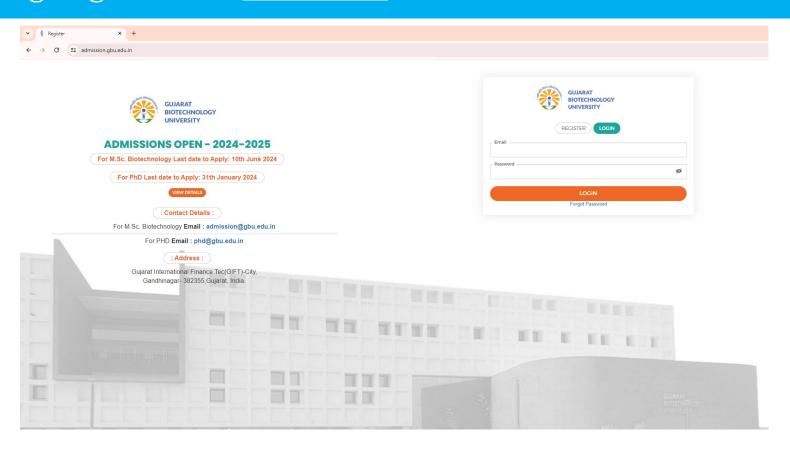
ADMISSIONS YEAR - 2024-25



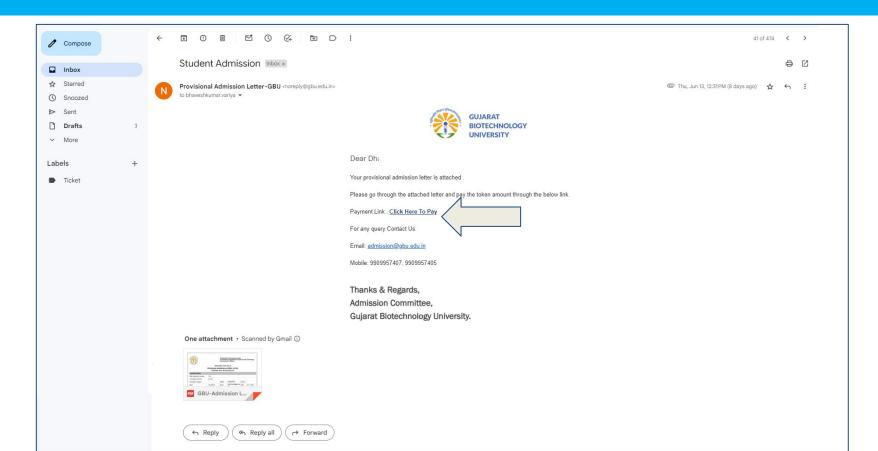
Step: Pay GBU Admission Token fees as per Brochure

- Students who have been selected as per the Provisional Admission Notification for M.Sc. 2024 will receive an email with their Provisional Admission Allotment Letter and a Token Payment Link. Students can directly make the payment via the link received.
- Students can also pay the token fee from the Admission Dashboard after logging in admission.gbu.edu.in
- Students must agree to the terms and conditions and preview the Provisional Admission Allotment Letter.
- Click on "MAKE PAYMENT" and select a payment method such as QR, UPI, Net Banking, or Card etc...
- After successful payment, transaction details will be displayed and a confirmation email will be sent.
- You can download your payment receipt from the dashboard by clicking on "TUITION FEES PAID."
- For admission queries, contact admission@gbu.edu.in
- For Technical queries, contact <u>erp.manager@gbu.edu.in</u>

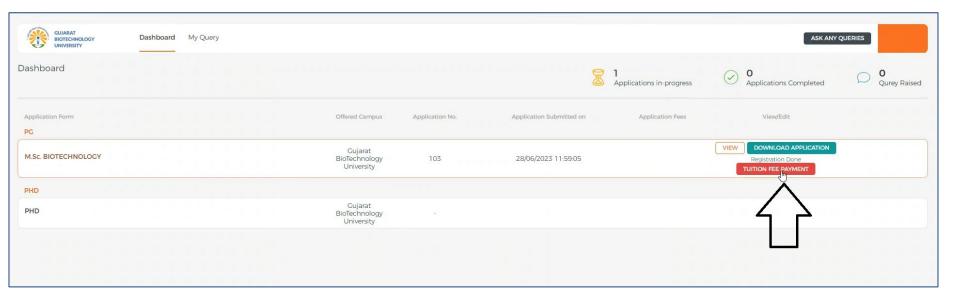
Login with your Email ID and Password which you have enter during Registration: <u>Click Here</u>



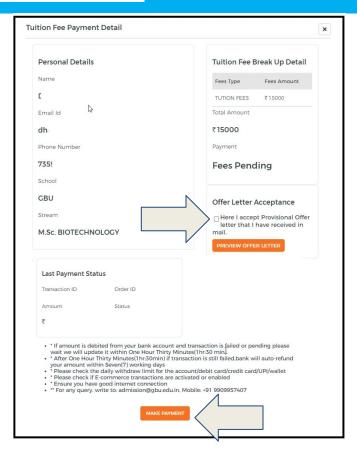
Sample of Email regarding Provisional Admission Letter: hit on "Click here to pay"



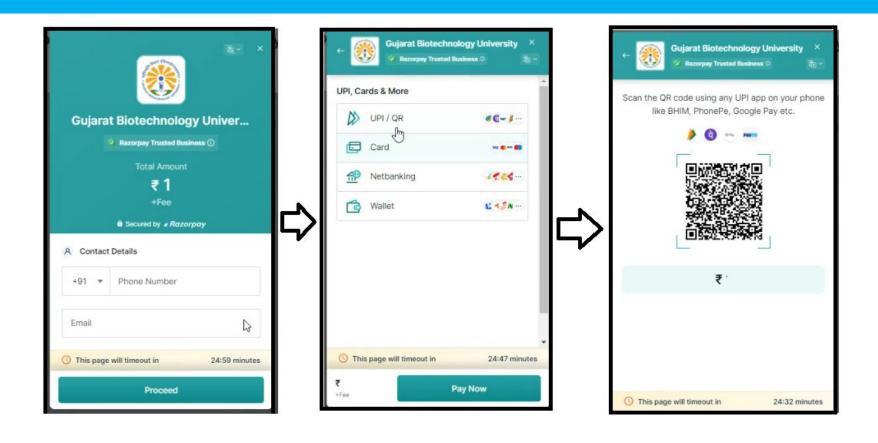
You also pay from your Admission Dashboard: Click Here



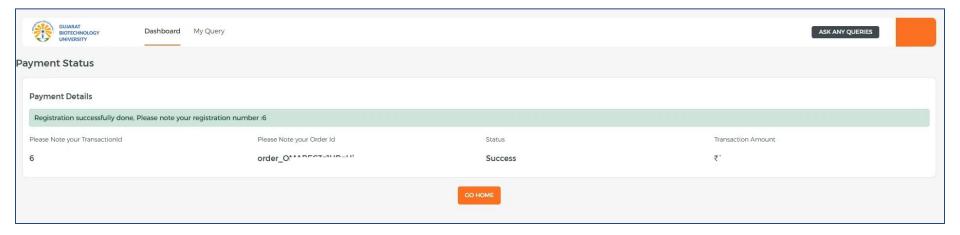
Agree by tick mark and check preview of Letter. Click on "MAKE PAYMENT"



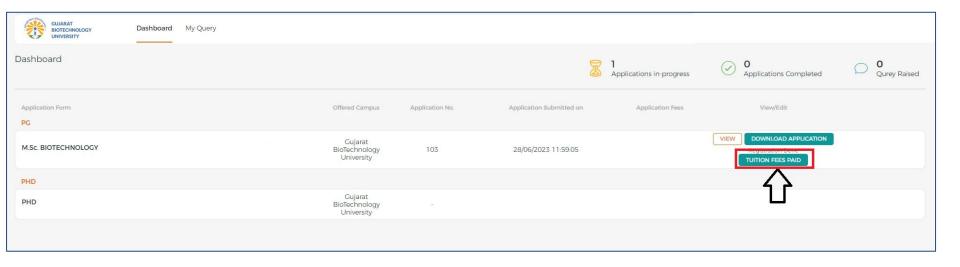
Enter Detail, Select Payment Method and do Payment.



Payment Successfully confirmation Display.



You download your payment receipt from Dashboard: Click on "TUITION FEES PAID"



Thank You